GMT MONTHLY MEMBERSHIP PROGRESS REPORT

Results as of: 4/30/2018

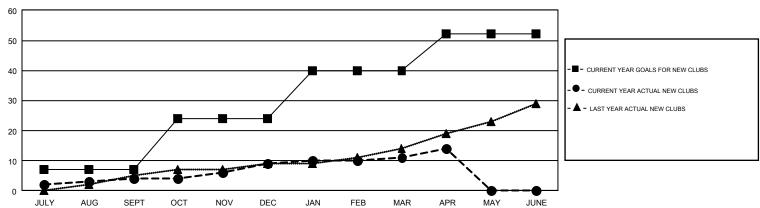
GMT Constitutional Area 1, Group E

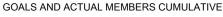
GMT: STACEY JONES

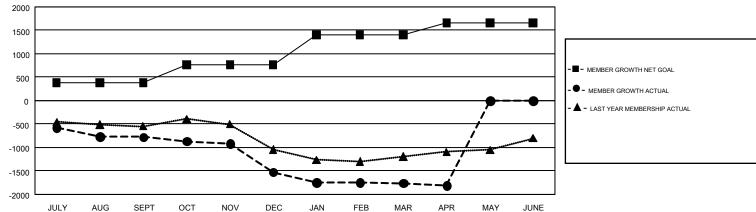
REPORT DOES NOT INCLUDE CLUBS IN UNDISTRICTED AREAS.

Clubs				Members				
RESULTS FOR 2017-2018				RESULTS FOR 2017-2018				
QUARTER	NEW CLUB GOAL	NEW CLUBS	DROPPED CLUBS	QUARTER	MEMBER GROWTH NET GOAL	MEMBER GROWTH ACTUAL	DROPPED MEMBERS ACTUAL (including transfers)	
JULY/AUG/SEPT	7	4	9	JULY/AUG/SEPT	385	864	1,529	
OCT/NOV/DEC	17	5	20	OCT/NOV/DEC	381	887	1,518	
JAN/FEB/MAR	16	2	8	JAN/FEB/MAR	636	1,061	1,148	
APR/MAY/JUNE	12	3	2	APR/MAY/JUNE	260	499	486	

GOALS AND ACTUAL NEW CLUBS CUMULATIVE







DROPPED CLUBS: 39		814 CLUBS OF 1,569 ADDED 1 OR	GENDER DISTRIBUTION		
		MORE NEW MEMBERS	MALE	23,527 (63.98%)	
			FEMALE	13,248 (36.02%)	
DROPPED MEMBERS					
DECEASED	527	CLICK HERE FOR CUMULATIVE	TOTAL FAMILY UNIT MEMBERS		6,814
CLUB CANCELLED 335 OTHER 3,816		MEMBERSHIP DATA	FAMILY MEMBERS PAYING HALF DUES		
					3,493
TOTAL	4,678				